



## RUBBER FLOORING FOR DAIRY CATTLE



# ( KRAIBURG) legt die Weide in den Stall

Animal-friendly lying and walking areas are the

foundation for high milk yields and longevity!



Rubber flooring for dairy cattle

**ABOUT KRAIBURG** 

### Content

| 04 | About KRAIBURG                              |                       |  |
|----|---|-----------------------|--|
| 06 | Animal welfare and environmental protection |                       |  |
| 08 | LYING AREAS IN FREE STALL BAR               | NS                    |  |
| 80 | Overview of lying area mats                 |                       |  |
| 13 | Elevated stall dairy cattle                 | KEW Plus NEW          |  |
| 17 |   | WINGFLEX              |  |
| 18 |   | Softbed LongLine NEW  |  |
| 19 | Elevated stall dairy cattle / young cattle  | WELA                  |  |
| 20 |   | KKM                   |  |
| 20 |   | KIM                   |  |
| .1 | Elevated stall young cattle                 | CALMA                 |  |
| 2  | Brisket boards                              | ergoBOARD             |  |
| 23 |   | maxiBOARD             |  |
| 4  | Elevated deep bedded stall                  | maxiBOX               |  |
| 6  | Deep bedded stall                           | POLSTA                |  |
| 8  | REAL-WORLD EXPERIENCES                      |                       |  |
| 30 | WALKING AREAS & MILKING ARE                 | A                     |  |
| 80 | Overview of walking area mats               |                       |  |
| 6  | Paved walking areas with                    | profiKURA 3D          |  |
| 8  | manure removal system                       | profiDRAIN NEW        |  |
| 0  |   | profiKURA P / KURA P  |  |
| 2  | Paved walking areas without                 | profiKURA Flex / Form |  |
| 2  | manure removal system                       | KURA Flex / Form      |  |
| 1  | Paved walking areas                         | KARERA P              |  |
| 6  | SLATTED FLOOR                               |                       |  |
| 6  | Overview of slatted flooring                |                       |  |
| 8  | Slatted floor in the walking alley          | KURA SB               |  |
| 0  |   | profiKURA S / KURA S  |  |
| 2  | Pen husbandry young cattle                  | KURA SB / KURA S      |  |
| 3  |   | LOSPA SB / LOSPA swis |  |
| 4  | SPECIAL AREAS                               |                       |  |
| 4  | Steep passages                              | MONTA                 |  |
| 55 | Natural soil                                | LOMAX                 |  |
| 6  | Tying stall / Elevated feed stall           | LENTA                 |  |
| 57 |   | KEN                   |  |
| 8  | Calving pen / Selection area                |                       |  |
| 59 |   | VITA / SIESTA         |  |
| 50 | Workplace milking pit                       | ergoMILK              |  |
| 1  | GENERAL                                     |                       |  |
|    |   |                       |  |

Warranty, installation, maintenance tips, tolerances, locate dealer



#### Our real-world experience is your advantage!

Using a unique process, we have been developing and producing innovative and high-quality rubber mats for animal husbandry since 1968. Our team of over 200 people in Tittmoning / Germany combines rubber expertise with specialist knowledge of animal husbandry to cement our place as a leading global supplier of rubber barn flooring. Made in Germany.

### **Quality control**

Our products are fully tested both at our in-house laboratory and in test barns. Furthermore, we have them certified by the German Agricultural Society DLG (see results at dlg.org). Many products are also examined and licensed by the Specialist Unit for Animal Husbandry and Animal Welfare (FtTT) in Austria.

#### **DIN** compliant

Needless to say, our products are compliant with standard DIN 3763, which defines both technical and animal-related minimum standards for elastic barn flooring. They are divided into classes based on their deformability (the higher the class, the greater the deformation or softness).

#### Pioneer in transparency

To meet the guiding principles of quality and energy management, we are certified to the globally recognized standards ISO 9001 and ISO 50001.

We were the first company to be awarded the DLG Quality Seal CONTINUOUS MONITORING! This involves regularly reviewing the entire manufacturing process – from raw material to finished product. Our environmental compatibility is also monitored by the PAH test to standard DIN 3762.











### ... YOUR KEY TO SUCCESS

#### **LESS**

- Slipping & fall injuries
- Hoof damage
- Lameness
- Lying damage
- Noise & stress
- Veterinary care costs / hoof treatment costs
- Stock replacement costs
- Maintenance effort for free stalls

#### MORE

- + Comfort
- + Mobility
- + Milk yield
- + Fertility
- + Natural animal behavior
- + Hygiene
- + Thermal balance
- + Sustainability



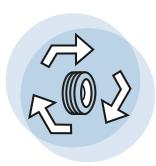


#### Reducing ammonia emissions

**Urine** on walking areas is the main source of ammonia in barns. It is, therefore, necessary to drain it off as early as possible (by means of a slope, smooth surface, etc.). On hard ground animals tend to slip quickly.

Our rubber mats specially developed to reduce emissions are soft and animal friendly, while providing the necessary grip and ensuring dry hooves!





#### Reasonable upcycling

Tires are an ideal raw material: Until quite recently they were ensuring your road safety. Now, with only a few millimeters of tread worn away, they are transformed into durable products for animal husbandry that retain the key properties of the original tire (form stability, elasticity, abrasion

resistance). Tire rubber contains lots of valuable natural rubber and can thus be recycled in an ecologically sound way.

Our intelligent manufacturing process also allows us to reintroduce offcuts into the rubber cycle, meaning that our production is virtually waste free.



#### Positive eco-balance

A study carried out by BOKU Vienna (University of Natural Resources and Life Sciences) shows that rubber **flooring** in the walking area can be evaluated positively not only in terms of animal welfare but also from an environmental perspective. The environmental costs of producing and transporting rubber mats can be

more than offset by the gains in animal welfare. The use of rubber mats in the walking area improves hoof health and the well-being of cows. This is directly linked to an increase in milk yield, which in turn reduces the environmental impact per kg of milk.

### **Transparent testing for relevant pollutants**

We were the **first company** to register its products for the PAH test at DLG, which we passed with flying colors!

As part of the DLG quality audit CONTINUOUS MONITORING, they are now subject to regular testing (test method according to standard DIN 3762) - in terms of responsible environmental and consumer protection.

#### What are PAHs?

Polycyclic aromatic hydrocarbons (PAHs) are produced in the combustion of organic matter and have a ubiquitous occurrence in the environment. Some are considered to be carcinogenic.



### It comes down to the plasticizer

The decisive factor is whether or not PAHs from the products are released into the environment, i.e. whether they migrate or not. Safety for the environment and your health is important to us:


Instead of mineral plasticizer oils we use vegetable oils from European cultivation!



A DLG market survey shows that some barn mats on the market exceed the guide values for PAH migration many times over and must be viewed as critical.

By passing the PAH test, we showed: There is another way!

**6** KRAIBURG | Rubber flooring for dairy cattle Rubber flooring for dairy cattle | KRAIBURG 7



#### **KRAIBURG** lying area mats are:

- Robust and permanently soft
- ✓ Skin friendly and gentle on the joints
- **✓** Slip resistant

- Easy to maintain
- **Y** Easy to install
- ✓ Also suitable for outdoor areas

### Lying area mats

### More animal welfare & less work

A stable high milk yield requires animal-friendly housing methods. For the lying area, this means **comfortable**, **non-slip and clean free stalls**, where cows are happy to spend more than 12 hours in a relaxed position. This protects the joints, relieves the hooves and enhances animal welfare.

#### Improved joint health





 $175 \ \%$  more healthy joints

74 % fewer injuries

.....

after 15 months on KEW Plus

Source: Mathis, 200



#### Higher milk yield



approx. 1.5 kg more milk per cow each day

(compared to hard rubber mats)

Source: Lfl Sachsen, 1999

#### Less bedding and maintenance





Ø 85 %

Ø 2.8 hrs.

less straw less work

per cow and year

(compared to a deep bedded stall with straw)

Source: Heidenreich, 2007



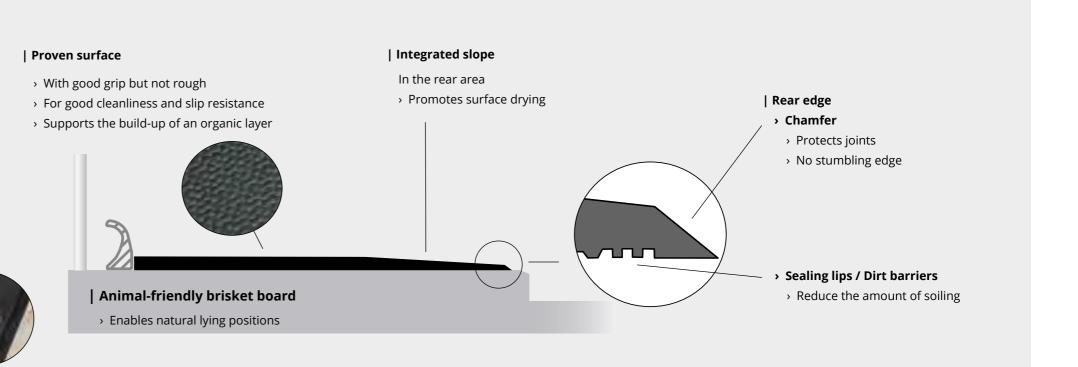
# KRAIBURG lying area mats come with lots of additional functions

Our mattresses specially developed for the lying area have proven themselves millions of times over in practice.

Apart from the optimal lying comfort, it is the **details** that you may not notice at first glance **that make all the difference**.

#### | Prefabricated fixing points facilitate installation

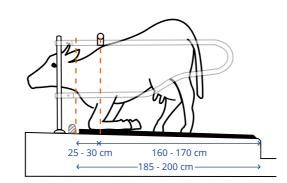
- KRAIBURG lying mats are fixed at the head edge with
   2 4 fixings per free stall (or additionally at side bars)
- > Simple and secure installation





#### LONGER LYING LENGTHS

Real-world experience with longer lying areas in elevated stalls has been very positive. When a stall is set up and controlled properly, cows position themselves better in the stalls and lie straighter and visibly more relaxed due to greater free space at the front. The general recommendation for the horizontal distance between the neck rail and the manure edge is 160 – 170 cm.



#### Minimum distance neck rail - brisket board: 25 - 30 cm

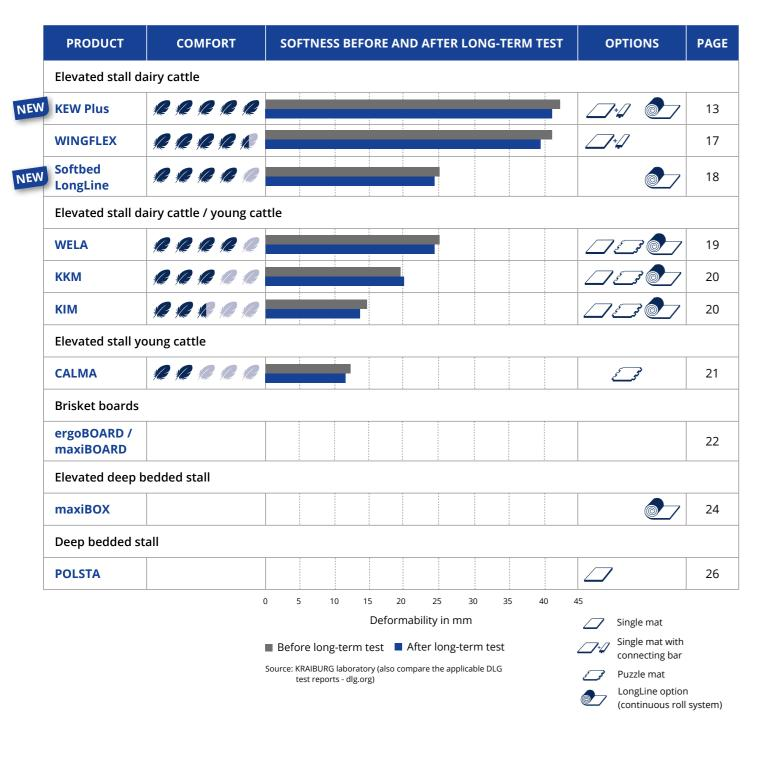
This prevents cows from colliding with the brisket board when lying down and lying too far back. A cow can lie down and get up well and assume relaxed lying positions, preferably with a sufficiently **long lying area (> 190 cm)**. This also enables standing with the hind legs in the free stall.


#### | Lying mats in XL length (e.g. KEW Plus, KIM, maxiBOX) for more freedom when lying, lying down and getting up

- > Prevent lying at an angle and improve lying positions
- > Tails are predominantly in the stall
- > Cows and lying areas are visibly cleaner
- > The risk of hairless areas on the hock joints is reduced
- > In many cases, a brisket boundary is no longer required

### KRAIBURG lying area mats at a glance


We offer suitable lying mats in **various comfort levels** to meet every requirement, with deformability of up to more than 4 cm. One thing all our products have in common is the **proven KRAIBURG quality**, which always shines through after many years of use in barns: Our robust mats **remain form stable and permanently soft**. Even the softest lying systems are basically as soft as they were when new after long and intensive use.





## KEW Plus mattress systems





#### | 3-layer composition - soft and stable

- Excellent deformability and adaptation to all load conditions
- > Proven quality since 2004

#### | Soft lying area within the mat edges

- > Supports correct positioning of the cow and protects joints
- Improves sure-footedness


| Also available in XL lying length for more freedom when lying, lying down and getting up

| XL lying length also with TarsaCare hock zone in the rear third of the mat NEW



> With pliant ball-shaped segments to keep hock joints as dry as possible

12 KRAIBURG | Rubber flooring for dairy cattle | KRAIBURG 13



| THICKNESS ca. 6 cm

| 3-LAYER COMPOSITION

| COMFORT



Suitable for suspended dividers and mushroom dividers

### **KEW Plus**

The classic mat since 2004



| Sealing lips surround the foam insert and the lower mat

> Foam is protected



Installation with connecting bar

#### **DIMENSIONS**

**LENGTH** 

192 cm (from 120 cm width)

ca. 6 cm

**THICKNESS WIDTH** – can be controlled with connecting bar Free stall 107 cm 8 cm 115 cm 112 cm 8 cm 120 cm 112 cm 125 cm 13 cm 112 cm 18 cm 130 cm

#### **ACCESSORIES**

Side closure bar end bar WIDTH: 6.3 cm, LENGTH: 183 cm



The jointless one | Connecting grooves interlock

| Smooth transition with slope to the rear

> Soft yet stable

#### **DIMENSIONS**

**THICKNESS** ca. 7 cm

WIDTH 180/192 cm

LENGTH 2.5 - 35 m in 10-cm increments | COMFORT

RRRRR

| THICKNESS

ca. 7 cm

| 3-LAYER

COMPOSITION

Only suitable for suspended dividers

### **Side closure bars** right and left

WIDTH: 10 cm, LENGTH: 180/192 cm

> Facilitates professional installation

#### **ACCESSORIES**

Middle bar for connecting two rolls WIDTH: 15 cm, LENGTH: 180/192 cm

# KEW Plus TarsaCare NEW

Mattress system with pliant hock zone




| THICKNESS ca. 6 cm

| 3-LAYER COMPOSITION

| COMFORT




Suitable for suspended dividers and mushroom dividers



#### | Specially designed TarsaCare hock zone in the rear third of the mat

- > Sensitive hock joints are laid down particularly gently
- > Areas of the skin are exposed to more air and the coat remains drier
- > Even small amounts of bedding are optimally retained supports the build-up of an organic layer
- > Better sure-footedness especially when getting up and leaving the free stall

| XL lying length for more freedom when lying, lying down and getting up



### **WINGFLEX**



#### | Wing profile - stable yet flexible

- > Optimally adapts to the lying cow
- The supporting studs provide the required firmness for punctual loads (getting up, lying down)

| THICKNESS ca. 6 cm

| LOWER SIDE Wing profile

| COMFORT



Suitable for suspended dividers and mushroom dividers





Installation with connecting bar

#### **DIMENSIONS**

**THICKNESS** ca. 6 cm

WIDTH - can be controlled with connecting bar Free stall 112 cm 112 cm 125 cm 13 cm

LENGTH 192 cm

#### **ACCESSORIES**

Side closure bar end bar **WIDTH:** 6.3 cm, LENGTH: 183 cm

#### **DIMENSIONS**

**THICKNESS** ca. 6 cm

| wibiH - car | n be controlle | ed with conne |
|-------------|----------------|---------------|
| Mat         | Bar            | Free stall    |
| 102 cm      | 8 cm           | 110 cm        |
| 102 cm      | 13 cm          | 115 cm        |
| 112 cm      | 8 cm           | 120 cm        |
| 112 cm      | 13 cm          | 125 cm        |
| 112 cm      | 18 cm          | 130 cm        |
|             |                |               |

#### **LENGTH** 183 cm

#### **ACCESSORIES**

Side closure bar end bar WIDTH: 6.3 cm, LENGTH: 183 cm | THICKNESS ca. 5 cm

| 2-LAYER COMPOSITION

| COMFORT



Only suitable for suspended dividers





| Rear area: Pronounced slope with chamfer

- > Liquids drain off easier
- > Protects joints, no stumbling edge

#### | 2-layer composition

> Jointless and durable softness for all load conditions

#### | Foam-backed, jointless softness within the roll edges

- > Supports correct positioning of the cow
- > Improves sure-footedness

#### | Smart roll design: All in one

- > Integrated sealing lips and dirt barriers minimize soiling and protect the foam
- > Trapezoidal struts above the foam improve stability and longevity
- > Prefabricated, countersunk fixing points in the head space facilitate installation

#### **DIMENSIONS**

**THICKNESS** ca. 5 cm

WIDTH 180 cm **LENGTH** 2.5 - 35 m

in 10-cm increments

Side closure bars right and left WIDTH: 9 cm, LENGTH: 170 cm

countersunk fixing points

> Facilitates professional installation

#### **ACCESSORIES**

Middle bar for connecting two rolls WIDTH: 13 cm, LENGTH: 170 cm





| THICKNESS ca. 5 cm

| LOWER SIDE Blade profile

| COMFORT



Only suitable for suspended dividers

#### **DIMENSIONS**

**THICKNESS WIDTH** WELA ca. 5 cm 110/115/120/125 cm **WELA Puzzle** ca. 5 cm 110/120 cm **WELA LongLine** ca. 5 cm 165/170/183 cm

### **LENGTH**

183 cm 183 cm

2.5 - 20 m in 10-cm increments

#### **WELA LongLine**

**Side closure bars** right and left WIDTH: 9 cm, LENGTH: 165/170/183 cm

#### **ACCESSORIES**

Middle bar for connecting two rolls WIDTH: 13 cm, LENGTH: 165/170/183 cm KKM

| THICKNESS ca. 3 cm

| LOWER SIDE Honeycomb profile

| COMFORT











#### **DIMENSIONS**

THICKNESS KKM

ca. 3 cm

KKM Puzzle ca. 3 cm

KKM LongLine

ca. 3 cm

**WIDTH** 

120/125 cm 115/120/125 cm

120 cm

110/120 cm

170/183 cm

183 cm

LENGTH

170 cm

183 cm

170 cm

2.5 - 50 m in 10-cm increments

#### **ACCESSORIES**

**KK connecting bar** to bridge joint widths of 4 - 8 cm (e.g. with mushroom dividers or very fine bedding) or as a side closure

WIDTH: 13 cm, LENGTH: 165/180 cm



| THICKNESS ca. 3 cm

| LOWER SIDE Air cushion profile

| COMFORT













| Also available in XL lying length for more freedom when lying, lying down and getting up

#### **DIMENSIONS**

KIM ca. 3 cm

**KIM Puzzle** ca. 3 cm

KIM LongLine ca. 3 cm **WIDTH** 

**THICKNESS** 110/115/120/125 cm 110/115/120/125/130 cm

110/120 cm

110/120/125 cm 160/170/180/192 cm LENGTH 170 cm

183 cm 170 cm 183 cm

2.5 - 50 m in 10-cm increments

#### **ACCESSORIES**


**KK connecting bar** to bridge joint widths of 4 - 8 cm (e.g. with mushroom dividers or very fine bedding) or as a side closure

WIDTH: 13 cm, LENGTH: 165/180 cm



### CALMA

Specially designed for young cattle

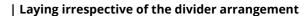


| THICKNESS ca. 3 cm

| LOWER SIDE Air-cushion-like profile

| COMFORT





- > Puzzle interlock system creates virtually jointless lying areas
- > Lower side profile is consistently soft, also in the area of the puzzle interlock system

#### **DIMENSIONS**

**THICKNESS** ca. 3 cm

WIDTH 115 cm

LENGTH 140/150/160/170/180 cm

**20** KRAIBURG | Rubber flooring for dairy cattle Rubber flooring for dairy cattle | KRAIBURG 21

### Comfortable lying with free space to the front

#### Our rubber brisket boards

- ✓ Perfectly complement the control devices of the free stall
- Enable cows to lie down comfortably and adopt natural lying positions, e.g. with an outstretched foreleg
- Easy on carpal joints when getting up
- Can be combined with various lying mats
- Can be easily retrofitted

# The gentle limitation RUBBER BRISKET BOARDS

ergoBOARD





#### | The elastic rubber brisket board

- > Very elastic and comfortable
- > Suitable for free stall widths greater than 115 cm

#### **DIMENSIONS**

LENGTH

| HEIGHT

18.5 cm

| SPECIALTY

Very elastic

115/120 cm



#### **INSTALLATION**

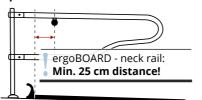
5 fixings / piece

#### Please note:

ergoBOARD can be installed with free stall widths greater than 115 cm, as one ergoBOARD is required per stall.

Only suitable for elevated stalls.

#### Important: Maintain a minimum distance



### maxiBOARD

| The robust rubber brisket board > Simple re-bedding from the head space possible

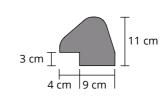
> Suitable for every free stall width

#### **DIMENSIONS**

Plastic bar to ensure substructure for KEW Plus or WINGFLEX

#### **LENGTH**

175 cm



#### **INSTALLATION**

ABOUT KRAIBURG | LYING AREAS | PAVED WALKING AREAS | SLATTED FLOOR | SPECIAL AREAS | GENERAL

> BRISKET BOARDS

7 fixings / piece

#### **ACCESSORIES**

Plastic bar to raise / shim the maxiBOARD for installation on KEW Plus or WINGFLEX

LENGTH: 200 cm

INSTALLATION

Is simultaneously fixed with maxiBOARD



| HEIGHT

11 cm

| SPECIALTY Robust

**22** KRAIBURG | Rubber flooring for dairy cattle





### maxiBOX

### 4-component system





#### | maxiLONGLINE - rubber flooring (continuous roll)

- > Durable softness due to pliant air cushion profile on the lower side
- > U-shaped surface profiling is particularly good at keeping bedding in place
- > Integrated slope to the rear edge and drainage grooves and openings allow liquids to drain away

#### | maxiBOARD - rubber brisket board

- > Animal friendly, elastic and robust
- > Simple re-bedding from the head space possible

#### | maxiSTEP - rubber bar at the rear

- > Elastic and ergonomically chamfered for comfortable lying down and lying
- Integrated drainage openings

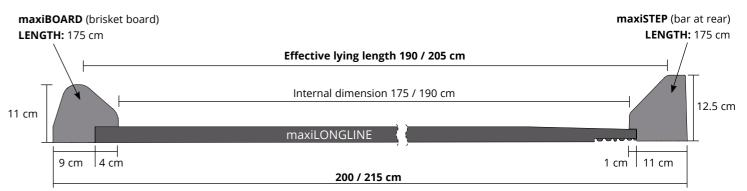
#### | maxiPROFIL XL - longitudinal bar as a lateral lying area boundary

> Reduces the slippage of bedding

#### Recommended layer of bedding: ca. 3 - 5 cm

| Also available in XL lying length for more freedom when lying, lying down and getting up

#### **DIMENSIONS**



#### maxiLONGLINE (rubber flooring)

**THICKNESS** LENGTH 2.5 - 50 m ca. 3 cm in 10-cm increments **WIDTH** 

180/195 cm (special dimensions on request)

#### maxiPROFIL XL

(as a lateral lying area boundary on maxiLONGLINE, as a closure of side edges, for the coverage of joints) LENGTH: 173 cm, WIDTH: 13 cm, HEIGHT: 8 cm (Note: Use a 4.5 cm high maxiPROFIL in Switzerland!)



#### **CONCRETE SURFACE PREREQUISITES**

- > min. 3 % slope
- > ca. 10 cm high

**24** KRAIBURG | Rubber flooring for dairy cattle Rubber flooring for dairy cattle | KRAIBURG 25

| LOWER SIDE Air cushion

U-shaped profiling

| THICKNESS

ca. 3 cm | SURFACE



Rear area with integrated drainage



# Less bedding & work



Ø 146 kg less straw Ø 18 mins.

less work

per cow and year

(compared to a traditional deep bedded stall with straw)

Source: Pausch, Moser, 2020

### **Healthier joints**



17 %

more healthy carpal joints

after 3 months on POLSTA

Source: Ofner-Schröck et al., 2018



| THICKNESS ca. 10 cm

| 2-LAYER COMPOSITION

| SURFACE
Air cushions

| LOWER SIDE Blade profile

POLSTA is specially designed for the front area of the deep bedded stall. This is where cows often dig unwanted pits, which can only be controlled through time-consuming maintenance measures. POLSTA provides a remedy!

#### | 10 cm thick "cushion" consisting of 2 functional layers

#### | Upper mat with large air cushions

- > Keeps the layer of bedding in place particularly well and is super soft
- > Fixings are countersunk in the surrounding edge
- > Gentle transition from rubber cushion to bedding



#### | Lower mat with blade profile

> Ideal cushioning of punctual loads when getting up or lying down

| Deep bedded stall system remains unchanged in the rear area

#### | Replaces the bottom, thick layer of bedding in the head space of the deep bedded stall

> Provides a permanently stable and comfortable substructure

LENGTH

91 cm

- > Protects carpal joints
- > Offers easy management and saves on bedding

After installation, the deep bedded stall is filled as normal

#### **DIMENSIONS**

THICKNESS WIDTH
ca. 10 cm 110 cm





The positive real-world experiences speak for themselves!

## Here's what our customers have to say:

#### Quick and easy maintenance

"The animals have taken to the **KEW Plus** mats really well, even better than to the deep bedded stalls. Maintenance is quicker and easier than with deep bedded stalls and saves a lot of time. I wanted to try out the elevated stalls with the mats first, but now I've gone ahead and converted all of them."

Vorbuchner farm, Reischach, Germany





### No injuries and comfortable to lie on


"We used to use wooden posts as a brisket boundary, but over time they caused open sores on the cows. Using ergoBOARDs means that we don't have this problem any longer."

Michael Ranninger, Feldkirchen, Austria

99







#### Higher milk yield

"The **profikURA P** mats are really slip resistant. The cows move a lot more and also feed more often. We therefore have a higher milk yield of 2 liters per animal each day! Further, hoof growth and abrasion are nicely balanced due to the slight abrasion provided by the mats."

Gruber farm, Zwettl, Austria



### The animals walk very sure footedly

"The cows move very safely on the **profikURA S** mats. When it comes to significantly improved hoof health, rubber is the only alternative in my mind."

Jäger farm, Pirach, Germany



Marc Feltens, Kierspe, Germany

#### So easy to clean

"The **KURA Flex mats** in the milking parlor are great to keep clean! There's no smear layer and they dry very quickly. I'm a big fan of the mats and I still can't detect any wear or tear on them even after more than 14 years."



Discover more farm stories here:



**28** KRAIBURG | Rubber flooring for dairy cattle

Rubber flooring for dairy cattle | KRAIBURG 29



#### **KRAIBURG** walking area mats are:

- ✓ Soft and animal & hoof friendly
- **✓** Slip resistant
- ✓ Solid & robust

- ✓ Noise and stress reducing
- Easy to install

#### Improved hoof health



78 %

less hoof damage

after 12 months on KURA S (compared to a concrete slatted floor)

Source: Benz, 2002



### Walking area mats

# Safety & healthy hooves

KRAIBURG walking area mats are specially designed to meet the natural needs of cattle: It is soft and animal friendly, thereby improving hoof health and sure-footedness. The cows express their gratitude through increased activity and enhanced performance. Lamefree cows are more fertile and have a positive impact on work and costs. Animal-friendly walking areas pay for themselves!

Optimal walking areas in dairy barns – for over 20 years...







#### Higher milk yield



approx. 3.3 % more milk per year

due to improved walking comfort

#### Natural animal behavior



4.5 times more mounting than on concrete

on KURA rubber flooring

Source: Platz et al., 2007



#### **Better fertility**



37 days

shorter calving-to-conception interval than on concrete

> = cost savings of almost two times return to estrus

Source: Werny, 2014



**30** KRAIBURG | Rubber flooring for dairy cattle

### **KRAIBURG** Walking area mats -Advantages at a glance

#### | The ideal product for every area in the barn

- > Custom-fit puzzled mats for paved surfaces
- > Custom-made for slatted floors

#### | Solid and thick mats

> Long-term dimensional and form stability

#### | Puzzle compensates for thermal expansion

Virtually jointless floor areas

| Compatible with vehicle traffic

Our mats specially developed for the walking area are meticulously thought out down to the smallest detail and have proven themselves millions of times over in practice.

#### | Simple and secure installation

- > Single mats are very easy to handle
- > Prefabricated fixing points facilitate installation

#### > KRAIBURG fixing systems:

- > Stable and secure
- > Flush with the mat

| Suitable for new constructions and renovation projects

### proven KRAIBURG quality and near-natural softness - with deformability of 2 to 5 mm.

One thing all our walking area mats have in common is the

The ideal product to meet

every requirement

But our walking area mats can do a lot more besides: We offer mat types for optimized hoof abrasion and extra grip as well as special mats for even drier hooves that also help to reduce emissions.



#### **KRAIBURG** rubber flooring relieves the hooves

Pressure measurements carried out by the University of Leipzig on cattle hooves: Rubber flooring effectively diffuses pressure peaks in contrast to concrete, providing a pressure distribution akin to that experienced on a natural pasture.




Source: Oehme et al., 2018



KRAIBURG walking area mats are compatible with vehicle traffic, e.g. farm yard loader or tractor with authorized pneumatic tires for recommended inflation pressure up to max. 4 bar. (Please note: Drive with the necessary caution and ensure adequately large turning radii!)

Please refer to the relevant KRAIBURG specifications and installation instructions, which provide valuable hints and tips. Get them from your KRAIBURG specialist dealer or at kraiburg-elastik.com.



### KRAIBURG walking area mats at a glance

|     | PRODUCT      | OPTIONS & APPLICATION                                    | THICK-<br>NESS | SPECIALTY | COMFORT | PAGE |    |
|-----|--------------|--|----------------|-----------|---------|------|----|
|     | profiKURA 3D | Walking alley with manure removal system                 | 15 - 75<br>mm  |           | RRRRR   | 36   |    |
| NEV | profiDRAIN   | Walking alley with scraper manure removal                | 30 mm          |           | RRRRR   | 38   |    |
|     |              | <b>P:</b> Walking alley with manure removal system       |                |           |         | 40   |    |
|     | profiKURA    | Flex / Form: Walking areas without manure removal system |                |           |         | 42   |    |
|     |              | <b>S:</b> Slatted floor                                  | 24             |           |         | 50   |    |
|     |              | <b>P:</b> Walking alley with manure removal system       | 24 mm          | 24 mm     |         |      | 40 |
|     | KURA         | Flex / Form: Walking areas without manure removal system |                |           |         | 42   |    |
|     |              | <b>S:</b> Slatted floor                                  |                |           |         | 51   |    |
|     | KARERA P     | All paved walking areas                                  | 21 mm          |           |         | 44   |    |
|     | KURA SB      | Slatted floor  | 28 mm          |           |         | 48   |    |

### KRAIBURG walking area mats can do a lot more besides!

## The specialties

### **Hoof abrasion & improved grip**

Abrasive walking area mats ensure optimized hoof abrasion, very similar to conditions in nature, where sandy constituents in the soft and yielding ground ensure that horn formation and abrasion are nicely balanced.

# St.

#### Walking area mats with abrasive surface

The surface of profikura and profidral mats comes with incorporated abrasive corundum, thereby ensuring gentle hoof abrasion. The corundum additionally ensures animal-friendly softness and improved sure-footedness.

#### **ABRASIVE CORUNDUM**

- > The second hardest mineral after diamond
- Does not react with acids and bases: The best prerequisite for use in slurry environments
- A patented technology that has been proving its worth for years within the KRAIBURG Group
- > Has provided exceptionally high slip resistance in practice



**After just a few weeks of use:** The tiny pieces of corundum become visible and the abrasive corundum starts to show its full effect.



### **Dry hooves & reduced emissions**

#### How can ammonia emissions be reduced?

- Quick drainage of urine, resulting in the rapid separation of feces and urine, combined with frequent cleaning (at least every 2 hours)
- > Minimizing soiled surfaces, e.g. through the use of elevated feed stalls (> p. 56)
- > Through structured exercise yards

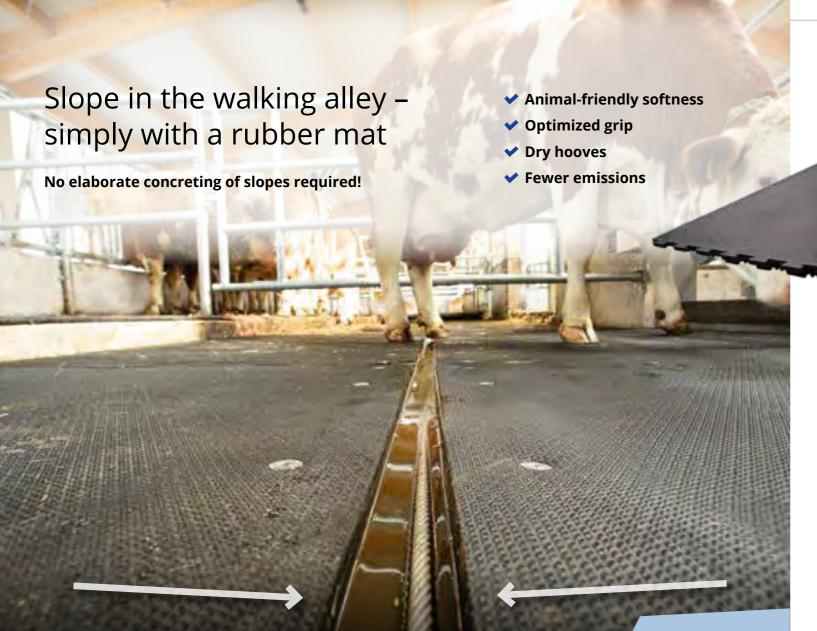
#### Our solutions for reducing ammonia emissions

|     |              | PAVED SURFACES   |          | SLATTED FLOOR   |
|-----|--------------|--|----------|---|
|     | profiKURA 3D | > With 3 % cross slope in the mat > p. 36                          | KURA SB  | > Curved surface with a 5 % slope toward the slit > p. 48 |
| NEW | profiDRAIN   | > Curved surface with a 6 % slope toward the drain channel > p. 38 | LOSPA SB | > Curved surface with a 5 % slope toward the slit > p. 53 |
|     | profiKURA P  | > On cross slope with urine-collecting gutter > p. 40              |          |   |












profiKURA 3D







Air chamber profile

| THICKNESS 15 - 75 mm

SURFACE

| SPECIALTY



optiGrip with slope

| COMFORT

| 3 % integrated slope toward the center of the walking alley

- > Allows liquids to drain quickly and reliably
- > Ensures dry hooves and helps support hoof health
- > Reduces ammonia release through rapid urine drainage (fast separation of feces and urine)
- > Up to 44 % less ammonia (initial calculations according to Monteny Milieu Advies, August 2021: Model-based assessment of the reduction potential for NH3-emission of the innovative solid floor KRAIBURG – profikURA 3D, based on, among others, Zähner et al., 2017; KTBL, 2022: Förderfähige Techniken zur Emissionsminderung in Stallbauten)

#### | optiGrip surface with abrasive corundum

- > Ensures excellent slip resistance, even with dried smear layers
- > Supports the correct hoof form through optimized hoof abrasion
- > Easier to clean compared to highly-profiled surfaces / grooves

| Lower side with air chambers ensures uniform softness and animal-friendly walking comfort

| Ideal for retrofitting projects and new constructions, as no elaborate concreting of slopes is required

| For walking alley widths of up to 4 m

In principle, suitable for all scraper models and robot collectors

profiKURA 3D for drier walking alleys

Eligible for support in various countries as an emission-reducing rubber mat!

3 % slope integrated directly into the mat

96 - 198 cm

Flat concreted walking alley without a slope

**RAINAGE** 

#### Scraper manure removal:

Most scraper models automatically adapt to the slope toward the center of the walking alley or can be adapted - check with the scraper manufacturer, if necessary.

In principle, we recommend the use of scraper facilities that are specially designed for rubber flooring. In the case of conversions, always adapt the scraper facility in consultation with the scraper manufacturer in strict accordance with the KRAIBURG guidelines for manure scrapers. Robot collectors must be suitable for use on rubber flooring.

#### Important:

Check scrapers at least once a year and grind any sharp edges round!

Please refer to the relevant KRAIBURG specifications and installation instructions, which provide valuable hints and tips. Get them from your KRAIBURG specialist dealer or at kraiburg-elastik.com.

#### **DIMENSIONS**

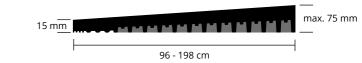
#### **THICKNESS**

15 - 75 mm

**WIDTH** 96 - 198 cm

in 2-cm increments

LENGTH 125 cm





# profidrain — NEW





optiGrip surface, curved with slope



#### | THICKNESS 30 mm

SURFACE

optiGrip, curved

| SPECIALTY





#### | Curved (cambered) surface with an approx. 6 % slope toward the drain channel

- > Allows liquids to drain quickly and reliably
- > Ensures dry hooves and helps support hoof health
- > Reduces ammonia release through rapid urine drainage (fast separation of feces and urine) (KTBL, 2022: Förderfähige Techniken zur Emissionsminderung in Stallbauten)

#### | optiGrip surface with abrasive corundum

- > Ensures excellent slip resistance
- > Supports the correct hoof form through optimized hoof abrasion
- | Hoof-friendly and soft walking surfaces offer pleasant walking comfort
- | Longitudinal drain channels collect liquids until the next cleaning procedure
- | Simple installation: Easy-to-use single mats with a proven fixing system
- | Suitable for new constructions and renovation projects

#### Scraper manure removal:

#### The cleaning lip must match the drain channels in the rubber flooring.

We cooperate with well-known scraper manufacturers who already offer solutions. To coordinate the exact contour, we offer our comprehensive support, drawing upon many years of real-world experience. Moreover, the KRAIBURG guidelines for manure scrapers apply.

Recommended scraper frequency for optimal emission reduction: At least every 2 hours

Important:

Check scrapers at least once a year and grind any sharp edges round!

Please refer to the relevant KRAIBURG specifications and installation instructions, which provide valuable hints and tips. Get them from your KRAIBURG specialist dealer or at kraiburg-elastik.com.

#### **DIMENSIONS**

#### **THICKNESS**

WIDTH

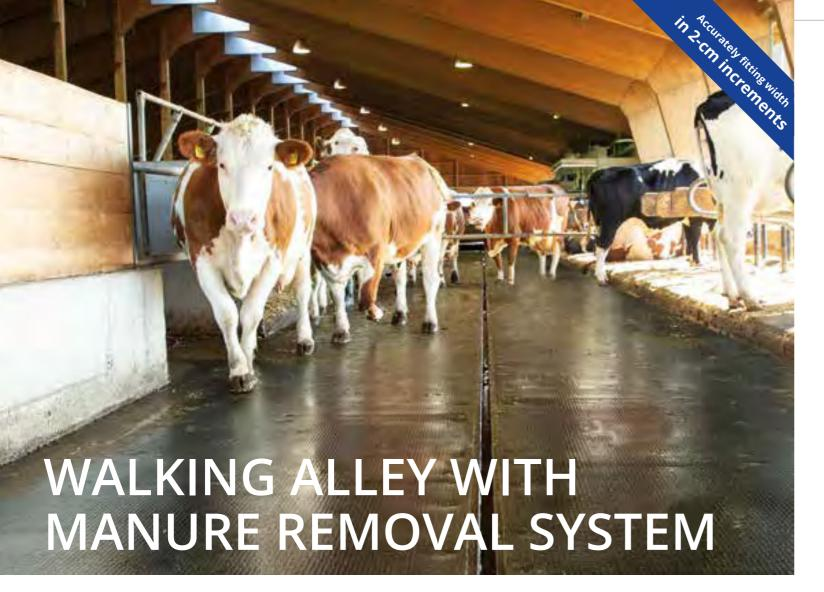
30 mm

in 2-cm increments

(> 196 cm on request)

**LENGTH** 125 cm





### profiKURA P and KURA P

- ✓ Accurately fitting widths in 2-cm increments for every walking alley
- ✓ In principle, suitable for all scraper models and robot collectors



#### **Dirt barriers**

Reduce soiling underneath

#### | Reinforced puzzle section

> The puzzle section parallel to the cleaning flaps is extra reinforced to allow the scraper to slide reliably across it

In principle, we recommend the use of scraper facilities that are specially designed for rubber flooring. In the case of conversions, always adapt the scraper facility in consultation with the scraper manufacturer in strict accordance with the KRAIBURG guidelines for manure scrapers. Robot collectors must be suitable for use on rubber flooring.



Check scrapers at least once a year and grind any sharp

Important:

Please refer to the relevant KRAIBURG specifications and installation instructions, which provide valuable hints and tips. Get them from your KRAIBURG specialist dealer or at kraiburg-elastik.com.

#### **DIMENSIONS**

**THICKNESS** 


**WIDTH** 


24 mm 96 - 500 cm


in 2-cm increments (if necessary, several mats)

**LENGTH** 125 cm

## profiKURA P









| SPECIALTY



\*On cross slope with urine-collecting gutter

| COMFORT

| THICKNESS 24 mm | SURFACE optiGrip



#### | optiGrip surface with abrasive corundum

- > Ensures excellent slip resistance
- > Supports the correct hoof form through optimized hoof abrasion

#### **APPLICATION AREA**

#### Paved walking alleys with manure removal system

Particularly recommended if, for example, a smear layer can form easily due to drying feces

#### Slope


Up to max. 6 %

#### **INSTALLATION**

To get the full benefit of the product, we recommend covering all walking areas in the barn

(balanced proportion of abrasive constituents in the surface)

### **KURA P**





Grip surface



| SURFACE Grip

| COMFORT

| THICKNESS 24 mm



#### | Proven "all-rounder"

> Animal-friendly softness and certified grip

#### **APPLICATION AREA**

Paved walking alleys with manure removal system

Slope

Up to max. 3 %



### profiKURA Flex/Form and KURA Flex/Form

THICKNESS: 24 mm







#### profiKURA / KURA Flex

#### | The flexible one

Due to the many dimensions and combination options, a wide variety of surfaces can be easily laid out; further, the mats may only need to be cut to size at surface boundaries.

#### **DIMENSIONS**

|                 | WIDTH   | LENGTH |
|-----------------|---|--------|
| 2-sided puzzle: | 87.5/92/96/100/104.5/109/113/117/<br>121.5/126/130/134/138.5/143/147/<br>151/155.5/160/164 cm<br>(Puzzle interlock system wide sides) | 125 cm |
| 3-sided puzzle: | 82/99/116/133/150/167 cm<br>(Puzzle interlock system wide sides<br>and on one longitudinal side)                                      | 125 cm |
| 4-sided puzzle: | 125 cm  | 170 cm |

#### profiKURA / KURA Form

#### | The custom-made one


- > Dimensionally accurate planned solutions for areas consisting of one or more contiguous rectangular
- > We manufacture accurately fitting mats for you with a clear and concise installation plan
- > Simple installation virtually no cutting required -
- > For reasons of technical feasibility, adjoining areas are not joined by a puzzle interlock system


#### Further profiKURA / KURA options




For rotary parlor carousel / long travel lanes / flushing manure removal / extreme solar radiation kraiburg-elastik.com

### profiKURA Flex / Form









| THICKNESS 24 mm

| SURFACE optiGrip

| SPECIALTY



| COMFORT

#### | optiGrip surface with abrasive corundum

- > Ensures excellent slip resistance
- > Supports the correct hoof form through optimized hoof abrasion

#### **APPLICATION AREA**

All paved walking areas without a manure removal system > Milking parlor, collecting yard, travel lane, crossing passages, ...

Particularly recommended if, for example, a smear layer can form easily due to drying feces

#### Slope

Up to max. 6 %

To get the full benefit of the product, we recommend covering all walking areas in the barn (balanced proportion of abrasive constituents in the surface)

**INSTALLATION** 

### KURA Flex / Form





Grip surface



Grip

| SURFACE

| THICKNESS 24 mm

| COMFORT

Stud profile

#### | Proven "all-rounder"

Animal-friendly softness and certified grip

#### **APPLICATION AREA**

All paved walking areas without a manure removal system > Milking parlor, collecting yard, travel lane, crossing passages, ...

Slope

Up to max. 3 %

Optional with selective pediKURA abrasion zones (20 %) for targeted hoof abrasion (concentrated proportion of abrasive constituents in the surface)

**INSTALLATION** 






### KARERA P









RRRRR

| THICKNESS

#### | Basic product: Simple and solid mat

> Meets the basic requirements of an animal-friendly walking area mat

#### | Quad-surface

> Better slip resistance and easy to clean

#### | Lower side with multi-square profile

> Stable and pleasantly soft

#### Scraper manure removal:

In principle, we recommend the use of scraper facilities that are specially designed for rubber flooring. In the case of conversions, always adapt the scraper facility in consultation with the scraper manufacturer in strict accordance with the KRAIBURG guidelines for manure scrapers. Robot collectors must be suitable for use on rubber flooring.

#### Important:

Check scrapers at least once a year and grind any sharp edges round!

Please refer to the relevant KRAIBURG specifications and installation instructions, which provide valuable hints and tips. Get them from your KRAIBURG specialist dealer or at kraiburg-elastik.com.

#### **APPLICATION AREA**

All paved walking areas with and without a manure removal system

Slope

Up to max. 3 %

#### **DIMENSIONS**

#### **THICKNESS** 21 mm

**WIDTH** 95/100/105/110/115/120/125/130 cm

125 cm

170 cm

**LENGTH** 

2-sided puzzle:

3-sided puzzle:

4-sided puzzle:

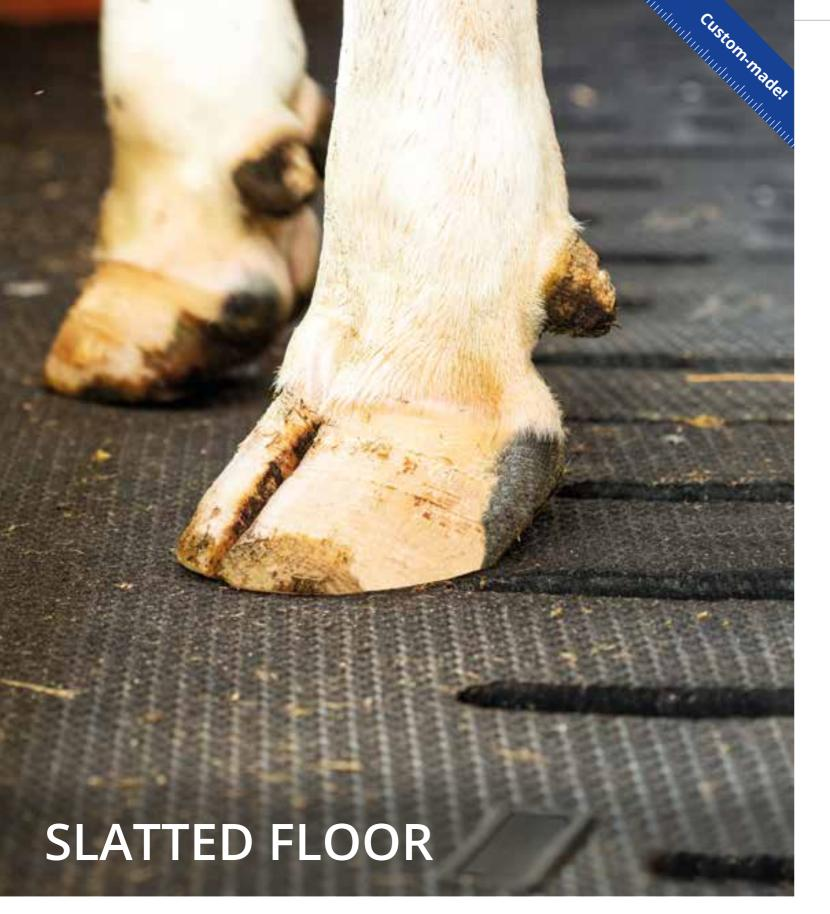
(Puzzle interlock system wide sides)

170 cm

37.5/47.5/52.5/57.5/62.5/92.5/97.5/ 102.5/107.5/117.5/122.5/127.5 cm

(Puzzle interlock system wide sides and on one longitudinal side)

170 cm



#### **KRAIBURG** slatted flooring is:

- ✓ Very dimensionally stable & durable
  - > Large-area mats extending over several slatted floor elements
- **✓** Slip resistant

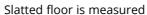
- ✓ Noise and stress reducing
- Easy to install

### Slatted flooring

# Safety & healthy hooves

#### KRAIBURG slat mats are individually custom-made for every slatted floor geometry







The mats are individually dimensioned using cutting-edge CAD software



According to the resulting CAD-created drawing, the slits are cut precisely into the mats using innovative waterjet cutting technology

The mats are made to dimension by our specialists drawing upon many years of real-world experience. Stability also plays a key role in this.

In addition to the slit and tread width in the slatted floor, feeding, aeration, occupation, etc. are essential for ensuring clean floors.

#### | Compatible with vehicle traffic, manure removal with scrapers and use of robot scrapers possible

#### **INSTALLATION - SIMPLE AND SECURE**



- > Single mats are very easy to handle
- > The mats are fixed in the slits with special fixing systems
- > KRAIBURG fixing system:

Patented rubber pegs prevent lateral slipping – flush with the mat



Specially designed for mat types with **higher loads:** Optimized rubber peg with surrounding rim





All the advantages of KRAIBURG walking area mats at a glance > p. 30

Please refer to the relevant KRAIBURG specifications and installation instructions, which provide valuable hints and tips. Get them from your KRAIBURG specialist dealer or at kraiburg-elastik.com.

46 KRAIBURG | Rubber flooring for dairy cattle | KRAIBURG 47





### **KURA SB**









| THICKNESS 28 mm | SURFACE

Curved



| SPECIALTY

| COMFORT





Eligible for support in various countries as an emission-reducing rubber mat!





Curved surface with square imprinting

Stud profile

#### | Curved (cambered) surface with an approx. 5 % slope toward the slit

- > Facilitates the drainage of liquids, allowing the mat to dry faster
- > Reduces ammonia release
- > Up to 38 % less ammonia (KTBL, 2022: Förderfähige Techniken zur Emissionsminderung in Stallbauten)

#### **APPLICATION AREA**

For common longitudinal and cross slits


- > Slatted floor in the walking alley
- > Young cattle in pen husbandry > p. 52

#### **DIMENSIONS**

WIDTH | LENGTH Custom-made

#### **FLOOR PREREQUISITES**

- > Slit width: From 30 mm (From 24 mm technically feasible on special request)
- > Treads: Equal width



| THICKNESS 24 mm

| SURFACE optiGrip

| SPECIALTY



| COMFORT



## profiKURA S





optiGrip surface



Stud profile

#### | optiGrip surface with abrasive corundum

- > Ensures excellent slip resistance
- > Supports the correct hoof form through optimized hoof abrasion

#### **APPLICATION AREA**

#### For every slatted floor geometry

> Slatted floor in the walking alley

Particularly recommended if, for example, a smear layer can form easily due to drying feces

#### **INSTALLATION**


To get the full benefit of the product, we recommend covering all walking areas in the barn

(balanced proportion of abrasive constituents in the surface)

### **KURAS**







Grip

| COMFORT

| THICKNESS

24 mm | SURFACE



#### | Proven "all-rounder"

> Animal-friendly softness and certified grip

#### **APPLICATION AREA**

#### For every slatted floor geometry

- > Slatted floor in the walking alley
- > Young cattle in pen husbandry > p. 52

#### **INSTALLATION**

Optional with selective pediKURA abrasion zones (20 %) for targeted hoof abrasion (concentrated proportion of abrasive constituents in the surface)

### More comfort & fewer injuries

- ✓ Increased lying comfort and better thermal insulation
- **✓** Fewer injuries and animal losses
- Easy to clean and disinfect

#### Simple solution for renovating

> Meets legal specifications quickly and easily

#### **Better cleanliness**

> According to ordinances TierSchNutztV (DE) and FtTT (AT), a slit width of 30 mm is only permitted with rubber flooring

#### Compliance with standard DIN 3763:2022

> Sufficiently soft or elastically deformable within the meaning of the new German Animal Protection - Livestock Ordinance (TierSchNutztV) (is required in various German federal states)

# PEN HUSBANDRY YOUNG CATTLE

## For higher loads


### LOSPA SB





Reinforced, curved surface with square

imprinting



DIN class 1



#### | THICKNESS 23 mm

| SURFACE Curved, reinforced

| SPECIALTY







#### | Reinforced, curved (cambered) surface with an approx. 5 % slope toward the slit

- > Facilitates the drainage of liquids, allowing the mat to dry faster
- > Up to 38 % less ammonia (KTBL, 2022: Förderfähige Techniken zur Emissionsminderung in Stallbauten)

### | Fixing: Reinforced rubber peg



- > Reduces ammonia release

#### **DIMENSIONS**

THICKNESS

WIDTH | LENGTH Custom-made

#### **FLOOR PREREQUISITES**

For common longitudinal and cross slits

> Slit width: From 30 mm

> Treads: Equal width

### For young cattle up to 250 kg

(or 350 kg, if the animals are kept in the same pen for the entire breeding period)







Curved surface with square imprinting

WIDTH | LENGTH THICKNESS



#### **FLOOR PREREQUISITES**

For common longitudinal and cross slits (concrete or wooden slats)

- > Slit width: From 30 mm (From 24 mm technically feasible on special request)
- > Treads: Equal width



### **KURAS**

Custom-made

Grip surface

#### **DIMENSIONS**

THICKNESS | WIDTH | LENGTH

### **FLOOR PREREQUISITES**

#### For every slatted floor geometry


- > Slit width: From 30 mm (From 24 mm technically feasible on special request)
- > Slit width: From 80 mm

### LOSPA swiss





Reinforced grip surface





DIN class 1

Stable grooved profile



| THICKNESS

Grip, reinforced

20 mm | SURFACE

COMFORT





Reinforced rubber peg



#### **DIMENSIONS**


WIDTH | LENGTH Custom-made

20 mm

#### **FLOOR PREREQUISITES**

For every slatted floor geometry

- > Slit width: From 30 mm
- > Tread width: Up to 140 mm We recommend LOSPA SB for wider treads



| THICKNESS 24 mm

| SURFACE Rib profile

| SPECIALTY




| COMFORT









Stable grooved profile

> Ensures improved hoof grip

> Facilitates the drainage of liquids

#### **DIMENSIONS**

**THICKNESS WIDTH** LENGTH 65/130 cm 200 cm

**APPLICATION AREA** 

Steep passages


Slope above 6 %

In practice, tested on slopes up to 15 % grade



### **LOMAX**





Fixed with cable ties



| COMFORT

RRRRR

| THICKNESS

24 mm

Grip

| SURFACE

| The simple soil stabilization

- > Specially designed for muddy soils
- Adapts to the ground
- > Simple installation without substructure
- > Also suitable as a temporary solution (Mats can be easily removed and re-installed)

**DIMENSIONS** 

**THICKNESS WIDTH** 24 mm 110 cm

Special dimensions on request.

LENGTH 175 cm


**HOLE SIZE** Ø ca. 30 mm

#### **INSTALLATION**

Install mats and fix them together with stable cable ties



TYING STALL / ELEVATED FEED STALL



### | THICKNESS

ca. 3 cm

#### | LOWER SIDE Double-structured

stud profile

| COMFORT



### **LENTA**





Double-structured stud profile

- > Softness due to double-structured stud profile
- > High dimensional stability
- > Integrated slope to the rear edge helps keep the surface dry
- > Dirt barriers reduce soiling underneath the mat

#### **DIMENSIONS**

#### **THICKNESS** ca. 3 cm

WIDTH 110 cm 120 cm

#### **LENGTH**

165/175/185 cm 150/157/165/175/185/200 cm

185 cm

130 cm Special dimensions on request.

#### **ACCESSORIES**

**KK connecting bar** to bridge joint widths of 4 - 8 cm or as a side closure

WIDTH: 13 cm, LENGTH: 165/180 cm

### **KEN**







COMFORT

| THICKNESS

| LOWER SIDE

Stud profile

2 cm

- > Softness through lower side with simple studs
- > Form stable and durable

#### **DIMENSIONS**

| KNESS WIDTH | LENGTH  |
|-------------|---|
| 90 cm       | 130/140/150/165 cm  |
| 100 cm      | 130/140/150/165/175/185/200/220/350 cn                            |
| 110 cm      | 140/150/165/175/185/200/220/350 cm                                |
| 120 cm      | 150/165/170/175/180/185/200/220/350 cn                            |
| 130 cm      | 150/165/175/185/200/220/350 cm                                    |
| 105 cm      | 140/150/165/175/185 cm  |
| 115 cm      | 140/150/165/175/185/200 cm  |
| 125 cm      | 150/165/175/185/200 cm  |
|             | 90 cm<br>100 cm<br>110 cm<br>120 cm<br>130 cm<br>105 cm<br>115 cm |

|          | I HICKINESS | WIDIU  |  |
|----------|-------------|--------|--|
| N        | 2 cm        | 90 cm  |  |
|          |             | 100 cm |  |
|          |             | 110 cm |  |
|          |             | 120 cm |  |
|          |             | 130 cm |  |
| N Puzzle | 2 cm        | 105 cm |  |
|          |             | 115 cm |  |
|          |             | 125 cm |  |

# Comfort and hygiene ✓ Increased lying comfort and better thermal insulation ✓ Better sure-footedness – also for calves Easy to clean and disinfect ✓ Bedding is now only used to soak up any liquids and can be replaced after each calving

### VITA

### Large area covering



| THICKNESS ca. 6.5 cm

| 3-LAYER COMPOSITION

| COMFORT





#### | 3-layer composition (rubber-foam-rubber)

- > Ideal and durable softness for all load conditions
- > Significantly reduced amount of bedding

#### | Optimum hygiene

- > Jointless top covering
- > Frame bar surrounds the system fully
- > Covering strip ensures a "neat" closure toward the wall and reduces the amount of soiling

#### **DIMENSIONS**

**THICKNESS** ca. 6.5 cm

**WIDTH** max. 525 cm

**LENGTH** max. 600 cm



### **SIESTA**



| THICKNESS 3 cm

| LOWER SIDE

Air-cushion-like profile

| COMFORT



- > Simple and flexible installation due to 4-sided puzzle
- > Compatible with vehicle traffic

#### **DIMENSIONS**

**THICKNESS** 

**WIDTH** 115 cm

**LENGTH** 170 cm

4-sided puzzle

#### **INSTALLATION**

In small pens up to approx. 15 m<sup>2</sup>, SIESTA can be laid out in a floating fashion (without fixing).

Please refer to the relevant KRAIBURG specifications and installation instructions, which provide valuable hints and tips. Get them from your KRAIBURG specialist dealer or at kraiburg-elastik.com.

CALVING PEN /

SELECTION AREA

# Cow comfort of course! And what about humans? **WORKPLACE MILKING PIT**

| THICKNESS 17 mm

| SPECIALTY







Diamond surface

Stud profile

- Body-friendly posture
- > Heat insulating
- > Easy to clean and disinfect

#### **DIMENSIONS**

**THICKNESS** 

17 mm

WIDTH

95 cm 2-sided puzzle:

4-sided puzzle: 95 cm

LENGTH

173/350 cm (Puzzle interlock system on the longitudinal sides)

170 cm

#### **PREREQUISITES**

- > Ground: No holes, no ridges
- > Regularly remove any lubricating film (e.g. milk fat) and dry the surface to reduce the risk of slipping

#### **INSTALLATION**

- > Install in a floating fashion and loosely interlock the
- > Cover the milking pit fully to avoid any stumbling
- > Ensure a distance of 2 15 cm to the perimeter walls (as a cleaning gutter)
- > The mats can be simply cut to size for on-site adaptations

not available for USA

### General



### **KRAIBURG** warranty

Our name stands for quality. Even after many years of use, our products remain form stable and animal-friendly soft.

| PRODUCT  | WARRANTY                          |
|--|-----------------------------------|
| KEW Plus, Softbed LongLine                             | Rubber: 10 years*, foam: 5 years* |
| WINGFLEX / WELA / KKM / KIM / CALMA / maxiBOX / POLSTA | 10 years*                         |
| profiKURA / profiDRAIN / KURA / KARERA / LOSPA         | 5 years                           |
| LENTA / KEN  | 10 years                          |
| VITA / SIESTA  | 5 years                           |

<sup>\*</sup> For exclusive use as a lying area, no combination, e.g. feeding + lying

Detailed information on our warranty (with consideration of the service life) is available upon request from your contractual partner / dealer.





### Installation –

#### Important: Please refer to our installation instructions and specifications!

- > They are available in various languages
- > Get them with your delivery, from a KRAIBURG specialist dealer or at kraiburg-elastik.com
- > Installation videos are available for many of our products (see our website)

Simply scan the code and download installation instructions or watch installation





Installation instructions Installation videos

### Maintenance tips –

#### > Cover lying mats lightly with bedding

- > For example, soft milled straw or mineral materials (moisture in the lying area can cause various conditions, including skin diseases and infections)
- > Walking areas with manure removal systems:
- > Adapt scrapers according to specifications
- Check scrapers at least once a year and grind any sharp edges round
- > Use robot collectors according to specifications and check them regularly
- > Keep flooring on walking areas and in milking areas as clean as possible
- > Essential for hoof health and slip resistance!
- > Treatment with a high-pressure cleaner and standard cleaning agents possible



#### Tolerances for KRAIBURG mats

Thickness: +3/-2 mm (except with ca. specifications)

Width + length: +/- 1.5% (DIN ISO 3302-1 tolerance class M4)

Further technical details on request. The products featured here are exclusively intended for the demonstrated applications. Technical details subject to change. Our General Terms and Conditions apply. Legal basis is the German version of the document.



From the specialist dealer to the product in the barn

# Have you already chosen your perfect barn flooring? Fantastic!

One of our specialist dealers will then take care of the rest, ensuring our rubber mats are in place on your farm as swiftly as possible:









#### Locate dealer:

Use our convenient dealer locator to find trusted experts in your local area

#### Personal advice on site:

✓ When purchasing custom-made flooring, the floor is measured directly in your barn

#### Order & delivery:

✓ Your mats are delivered and can be installed in the barn





» kraiburg-elastik.com/ dealer-locator We wish you lots of success with our products!

If you have any further questions, do not hesitate to contact us: Tel.: +49 8683 701-303 Email: info@kraiburg-elastik.de



### **KRAIBURG** guidance

In our daily work and in direct exchange with farmers, partners and institutes, we encounter the most diverse topics and gain interesting experiences from science and the real world. This is how our regular articles on animal welfare, economic efficiency, expert knowledge and practical experience come into being.

But don't just take our word for it: » kraiburg-elastik.com/guidance Or register directly and receive practical tips and advice and stay up to date with the latest news.









Register here:



#### Your KRAIBURG specialist dealer:



